
PRODUCT SPECIFICATION


## Elevate Aisle Containment Roof Rear Cover Plate



## Product Overview

an **excel** solution

The roof cover panels not only enhance the profile of the cold aisle but can also be used to enable a hot aisle "chimney" focused solution. This dual functionality provides significant benefits. By improving the cold aisle profile, the panels help maintain a consistent and efficient airflow, optimizing cooling performance and reducing energy consumption.

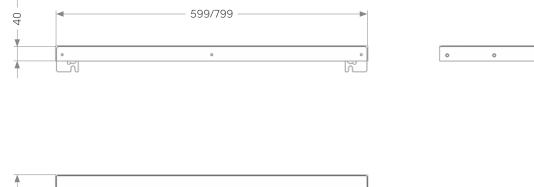




## Product Specifications

| Feature         | Values  |
|-----------------|---|
| Width           | 600mm (for 600mm wide cabinets)/800mm (for 800mm wide cabinets) |
| Height          | 280 mm  |
| Material        | Steel   |
| Type of Surface | Powder Coated   |
| Colour          | White/Black   |
| RAL-number      | 9003 (White), 9004 (Black)                                      |











0

## Part Number Table

an **excel** solution

| Part Number | Description  |
|-------------|--|
| 574-6280-BK | Elevate Cold Aisle Roof Rear Cover Plate 600W × 280H mm Black        |
| 574-8280-BK | Elevate Cold Aisle Roof Rear Cover Plate 800W × 280H mm Black        |
| 574-6280-WH | Elevate Cold Aisle Roof Rear Cover Plate 600W x 280H mm White        |
| 574-8280-WH | Elevate Cold Aisle Roof Rear Cover Plate $800W \times 280H$ mm White |

